



Transitions | Switching Between Chords


garretsguitarlessons.com

Progression 1 (A - D - E - A) | Rhythm 5: 1 2 + (3) + 4 +





A  **A** 

1) Just Lift Offs

E. Guitar




B 2) Lift Offs With One Chord | Continuous Strumming





A  **A**  **A**  **A** 

6

E. Gt.

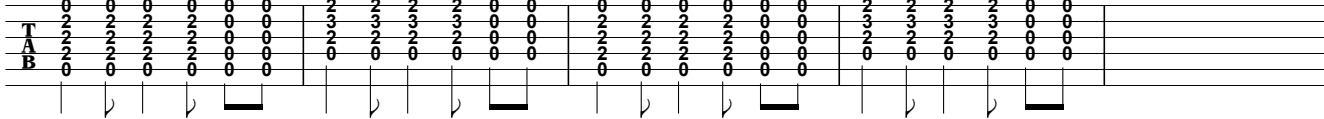


3) Lift Offs With Two Chords | Continuous Strumming





C  **D**  **A**  **D** 

11

E. Gt.



D 4) Lift Offs With Whole Chord Progression | Continuous Strumming

A  **D**  **E**  **A** 

16

E. Gt.

